



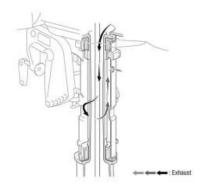
Email: sales@marinabayside.com.au Website: https://www.marinabayside.com.au/ 1-13 Mangrove Lane Taren Point NSW 2229

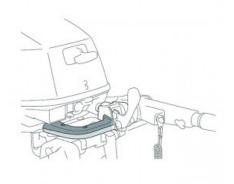


## F15

### POA







# **Specifications**

## **Boat Details**

Price POA Boat Brand Yamaha Model F15 Length 0.00

Year 2024 Category Boat Engines and Outboards

Hull Style Hull Type

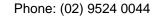
Power Type Power Stock Number F15CEHL

Condition New State New South Wales

Suburb TAREN POINT Engine Make

### Disclaimer

Our company offers the details of this vessel in good faith but cannot guarantee or warrant the accuracy of this information nor warrant the condition of the vessel. A buyer should instruct his agents and/or surveyors to investigate such details buyer desires validated. This vessel is offered subject to prior sale, price change or withdrawal without notice.





Email: sales@marinabayside.com.au Website: https://www.marinabayside.com.au/ 1-13 Mangrove Lane Taren Point NSW 2229

## **Description**

For big engine performance, delivered in a small engine package, you can't go past Yamaha's F15 outboard. This two-cylinder, 362cc, four-stroke outboard is extremely fuel efficient, while producing a powerful and smooth-riding all-round performance. This engine includes Yamaha's PrimeStartTM, which delivers quick and efficient starting in all climatic conditions. While the manual start models include an Auto Decompression feature which makes pull starting easier. Other features include a Shallow Water Drive System which allows safe operation in shallow waters and a high out-put alternator to ensure adequate power supply to run all your electronics.

**Technical Specification** 

HeightS: 438 [17.2] | L: 565 [22.2]

WeightS(MH): 51 | L(MH): 53 | S(EH): 54 | L(EH): 56

Engine4-Stroke, SOHC In-line 2

Displacement362.0 Bore63 x 58.1 Max RPM5000-6000 LubricationWet-sump

FuelCarb
IgnitionCDI
StarterManual (MH), Electric (EH)

Coil12V - 120W (MH)
Alternator12V - 10A with Rectifier Regulator (EH)

OperationTiller handle
TiltManual tilt (MH)
GaugesN/A

Network GaugesN/A

Gear Ratio2.08 : 1

### **Engine Details**

Horse Power

15